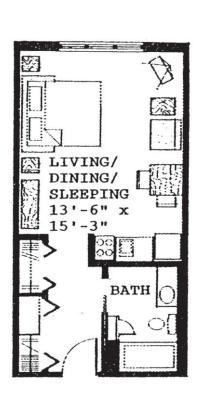


## **APARTMENT AMENITIES**

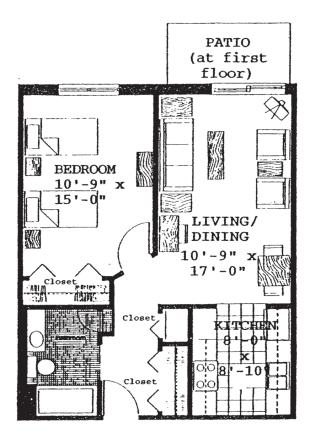
- · Pullman kitchen with range, refrigerator and waste disposal; some with dishwasher
- · Generously sized closets and lower level storage area
- Full bath with vanity and tub or walk-in shower
- · Complimentary access to laundry room

## INCLUDED IN ALL CLEMENT MANOR APARTMENTS

- · Secure building with all areas protected by smoke alarms and automatic sprinklers
- 24-hour security system
- Free heat, water, electricity, exterior maintenance and cleaning of all public areas
- Daily check-in system
- · Direct access to emergency nursing staff
- Surface parking for one car (indoor parking optional)
- Participation in scheduled activities and special events







One Bedroom / 587 Sq Ft



BEDROOM

11'-0" x

15'-0"

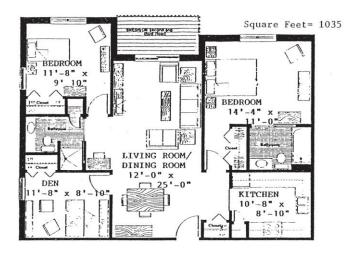
LIVING ROOM
DINING ROOM
11'-2" x
29'-0"

KITCHEN
11'-0" x

11'-0" x

2 Bedroom / 860 Sq Ft

2 Bedroom & 2 Bath / 943 Sq Ft (Independent Only)



2 Bedroom, 2 Bath & Den / 1,035 Sq Ft (Independent Only)

